# 2008 National City/KHSAA Boys' Sweet 16 - Game Box Score Holmes Bulldogs vs. Mason County Royals Date: 03/22/2008 Time: 8:00 pm Site: Rupp Arena-Lexington, KY Attendance: 17663

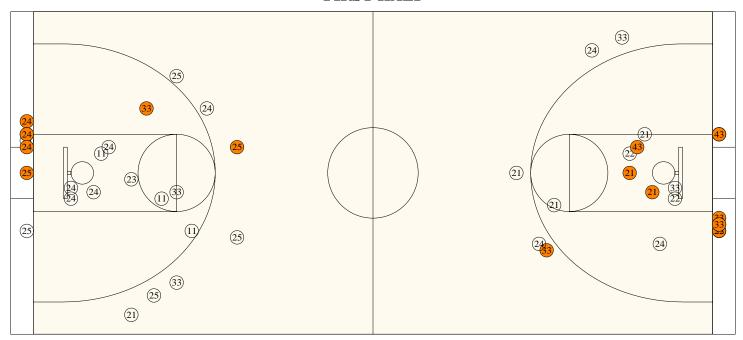
					Visitors	: Mason Co	ounty Ro	ovals						
Name	P	FG	3 Pt	FT	PTS	ORB	DRB	TR	PF	AST	TO	BS	ST	MIN
Mandela Rice		0/0	0/0	0/0	O	0	0	0	0	O	0	0	0	DNP
Westin Stahl		0/0	0/0	0/0	O	0	0	0	0	O	0	0	0	DNP
Ryan Hamm		0/0	0/0	2/4	2	0	1	1	1	0	0	0	0	17:03
Jordan Gilbert	İ	0/0	0/0	0/0	O	0	0	0	0	O	0	0	0	DNP
* Darius Mille	er	7/11	0/1	10/13	3 24	3	5	8	3	0	6	1	0	30:33
* Ethan King		1/5	0/0	0/0	2	1	3	4	5	2	2	2	0	15:07
Neal Pawsat		0/0	0/0	0/0	0	0	0	0	0	0	0	0	0	1:27
* Trevor Setty	,	2/6	0/3	2/2	6	1	7	8	2	1	2	2	2	30:48
* Russ Middle	eton	5/12	1/2	2/5	13	2	3	5	2	1	1	0	0	31:36
Tregg Setty		0/0	0/0	0/0	0	0	0	0	0	0	0	0	0	DNP
Jackson Tolle		0/0	0/0	0/0	0	1	0	1	0	0	0	0	0	10:17
* Keith Down	ing	4/5	0/0	2/4	10	2	3	5	2	3	2	0	1	23:09
Phil Barner	8	0/0	0/0	0/0	0	0	0	0	0	0	0	0	0	DNP
Justin Lang		0/0	0/0	0/0	0	0	0	0	0	0	0	0	0	DNP
Ryan King		0/0	0/0	0/0	0	0	0	0	0	0	0	0	0	DNP
Team		0, 0	0, 0	0, 0	Ü	2	3	5	· ·	Ü	Ü	Ü	Ü	2111
Totals		19/39	1/6	18/28	3 57	12	25	37	15	7	13	5	3	160
	Total FG	1st I	Ialf	9/22	40.9%	2nd Half	10	/17 5	8.8%	Game	19/39	48.7%		
	3 PT FG	1st I		1/5	20.0%	2nd Half	0/1		.00%	Game	1/6	16.7%		
	Free Throws	1st F		2/6	33.3%	2nd Half			2.7%	Game	18/28	64.3%		
						TT . 1	D. II.I.							
Name	P	FG	3 Pt	FT	PTS	ne: Holmes ORB	Bullaog DRB	s TR	PF	AST	то	BS	ST	MIN
Todd Humphr		0/0	0/0	0/0	0	0	0	0	2	AS1	0	0	0	3:39
* Braeon Ave	•	0/3	0/0	3/4	3	0	0	0	2	1	1	0	1	21:09
	Ty	0/3	0/0	0/0	0	0	0	0	0	0	0	0	0	0:26
Tony Hall			0/0	0/0	0	0	2	2	1	1	0			15:02
Jamel Riley	_	0/1 0/0	0/1	0/0	0	0	0	0	0	0	0	1 0	1	DNP
Willie Slusher				0/0	0	1	2	3	4	1	1	0	0	
* Jeremiah Jol		0/2	0/0			_		3 4			_			17:13
* Elijah Pittma		5/14 8/19	1/4	1/1 1/4	12 18	2 2	2 7	4 9	5 1	0 2	1 0	0 0	2 1	28:17
* Arrez Hende			1/6					0						30:48
Dominique Jo	nnson	0/0	0/0	0/0	0	0	0		0	0	1	0	0	0:50
Josh Nelson		0/0	0/0	0/0	0	0	1	1	1	0	1	0	0	8:50
* Ricardo John		5/10	2/5	3/6	15	1	2	3	3	3	0	2	2	29:24
Terrence Clark	K	0/0	0/0	0/0	0	0	0	0	0	0	1	0	0	4:22
Tracy Pope		0/0	0/0	0/0	0	0	0	0	0	0	0	0	0	DNP
James Rice		0/0	0/0	0/0	0	0	0	0	0	0	0	0	0	DNP
Kevon Arnold		0/0	0/0	0/0	0	0	0	0	0	0	0	0	0	DNP
Team Totals		18/49	4/16	8/15	48	1 <b>7</b>	0 <b>16</b>	1 23	19	9	6	3	7	160
Totals	T . L DC									-			,	100
	Total FG 3 PT FG	1st F 1st F		7/24 1/7	29.2% 14.3%	2nd Half	3/9		4.0%	Game	18/49 4/16	36.7% 25.0%		
	Free Throws	1st F		1/7	20.0%	2nd Half 2nd Half	7/1		3.3% 0.0%	Game Game	8/15	53.3%		
	rice illiows				20.070				0.070	Gaine				
			ON HO			M		HOLM	D. (D.			N HOLM		
	Free Throw Pts	18			t Points	D 1 4	3	12	Pts/Poss		1.08			
	Pts off Turnovers	6 37			d Chance l		6 5	5 1	Pts off I		2 4	0 4		
	Total Rebounds Off Rebound %	42.9			am Rebou f Rebound		78.1	57.1	Dead B	ebound %	4 61.7			
	3Pt Efficiency	-19.			f. Stops	1 /0	31	29	Pts/Sho		1.08			
	Technical Fouls	MASO		3.3 De	•		31	27	1 13/3110	ı	1.00	0.80		
	recimical Fouls	HOLM		No No										
	Officials	_			ne ty, Craig F	Jenson								
	Officials	OICH IV	apici,	ony Ora	iy, Ciaig I	10115011								

	Qtr 1	Qtr 2	Qtr 3	Qtr 4	OT 1	OT 2	от 3	OT 4	Total
<b>Mason County Royals</b>	13	8	20	16	0	0	0	0	57
Holmes Bulldogs	9	7	11	21	0	0	0	0	48

**Largest Lead** HOLM 24 MASON 39 (15 pts) **Lead Changes** 2 **Number of Ties** 0 **Comments:** None

DATE: 03/22/2008 TIME: 8:00 pm SITE: Rupp Arena-Lexington, KY

### **FIRST HALF**

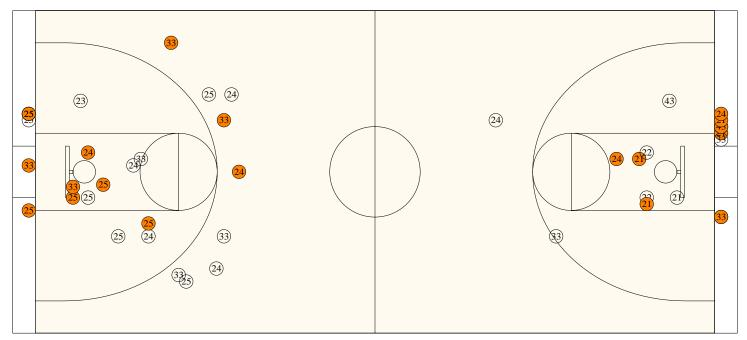


**Holmes** 

Shooting Pts Pts 2FG 6/17 (35.3%) 12 Pts/Shot 0.62 3FG 1/7 (14.3%) 2nd Eff Pts 0 TFG 7/24 (29.2%) Pts off TO's 8 FT 1/5 (20.0%) 3Pt Eff -9.2 Scoring Distribution: 2FG 75.0% 3FG 18.8% FT 6.3% Mason County

Pts Shooting Pts 2FG 8/17 (47.1%) 16 Pts/Shot 0.84 3FG 1/5 (20.0%) 2nd Eff Pts 2 TFG 9/22 (40.9%) 0 Pts off TO's FT 2/6 (33.3%) 3Pt Eff -11.4 Scoring Distribution: 2FG 76.2% 3FG 14.3% FT 9.5%

## **SECOND HALF**

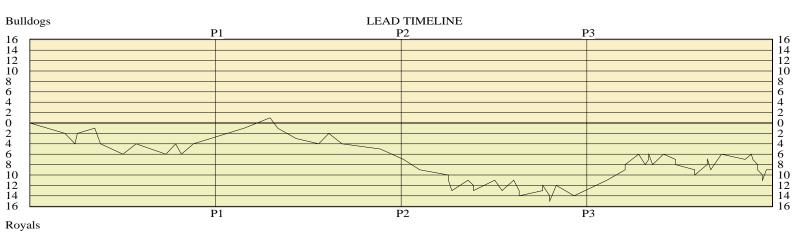


#### **Holmes**

2FG 8/16 (50.0%) 16s Pts/Shot 1.07 3FG 3/9 (33.3%) 9 2nd Eff Pts 5 TFG 11/25 (44.0%) Pts off TO's 10 FT 7/10 (70.0%) 7 3Pt Eff +0.0 Scoring Distribution: 2FG 50.0% 3FG 28.1% FT 21.9%

#### **Mason County**

2FG 10/16 (62.5%) 20s Pts/Shot 1.29 3FG 0/1 (0.00%) 0 2nd Eff Pts 4 TFG 10/17 (58.8%) Pts off TO's 6 FT 16/22 (72.7%) 16 3Pt Eff -41.7 Scoring Distribution: 2FG 55.6% 3FG 0.0% FT 44.4% 2008 National City/KHSAA Boys' Sweet 16 - Scoring Timeline Report Holmes Bulldogs vs. Mason County Royals DATE: 03/22/2008 TIME: 8:00 pm SITE: Rupp Arena-Lexington, KY





Largest Lead HOLM 24 MASON 39 (15 pts) Lead Changes 2 Number of Ties 0

# 2008 National City/KHSAA Boys' Sweet 16 - Play by Play Report - Scoring Only (pg 1) Holmes Bulldogs vs. Mason County Royals Date: 03/22/2008 Time: 8:00 pm Site: Rupp Arena-Lexington, KY Attendance: 17663

Name	Action	Action	Score	_	lock	Diff	Name	Action	Action
			0-2	1		-2 (L1)	R Middleton	Layup Made	KD : A : .
E Dittmon	Larum Mada	D. Johnson Assist	0-4	1 1	6:03 5:57		E King	Layup Made	K Downing Assist
E Pittman B Avery	Layup Made FT Made	R Johnson Assist	2-4 3-4	1	5:12		D Miller	Personal Foul	
b Avery	r i Made		3-4 3-7	1	3.12 4:57		R Middleton	3Pt Made	V Downing Assist
			3-7 3-9	1	3:59				K Downing Assist
R Johnson	FG Made		5-9 5-9	1	3:25		K Downing	Layup Made	
K Johnson	1 O Made		5-11	1	2:08		R Middleton	Layup Made	
A Henderson	Layup Made	R Johnson Assist	7-11	1	1:43		K Wilduicton	Layup Made	
71 Henderson	Layup Made	K Johnson 713313t	7-11	1	1:28		D Miller	FG Made	K Downing Assist
E Pittman	Layup Made	R Johnson Assist	9-13	1	0:57		D Willer	1 G Made	K Downing Assist
		End of Pe	eriod Sum	marv	Bull	dogs 9 R	ovals 13		
	est Lead: Bulldogs	3 Royals 9 (6 pts)	riou Suini	iii j	2011	uogo / It	·	Lead Changes:	
Lead i		3 Royals 9 (6 pts)					Lead		es: 0 (this period)
	0 for 0 oppo				rnove			3 for 1 opp	
	2 for 0 p				Chan			6 for 0 p	
	4/13 for 30.				ld Goa			6/14 for 42	
	1/5 for 20.0	0 %		Free	e Thro	ows		0/2 for 0.0	0 %
A Henderson	3Pt Made	J Johnson Assist	12-13	2	6:46	-1			
A Henderson	Dunk Made		14-13	2	5:39	+1 (L2)			
			14-15	2	5:19	-1 (L3)	D Miller	FG Made	
			14-17	2	4:31	-3	K Downing	FG Made	
			14-18	2	3:33	-4	D Miller	FT Made	
E Pittman	Layup Made	J Riley Assist	16-18	2	3:07	-2			
		-	16-20	2	2:33	-4	K Downing	Layup Made	
			16-21	2	0:54	-5	K Downing	FT Made	
		End of Per	riod Sumn	nary	Bulle	dogs 16 F	Royals 21		
	est Lead: Bulldogs							Lead Changes:	
Lead in		16 Royals 21 (5 pts)		<b>T</b>			Lead	U	es: 0 (this period)
	2 for 0 oppo	-			rnove			3 for 7 opp	-
	1 for 0 p				Chan			2 for 2 p	
	3/11 for 27.				ld Goa			3/8 for 37.	
	0/0 for 0.00	J %0		rree	e Thro	ows		2/4 for 50.	U %o
			16-23	3	7:54		D Miller	Layup Made	E King Assist
			16-25	3	7:12		D Miller	FG Made	E King Assist
J Johnson	Personal Foul		16-26	3		-10	D Miller	FT Made	
			16-27	3		-11	D Miller	FT Made	
			16-29	3		-13	R Middleton	Layup Made	
A Henderson	Layup Made	T Humphrey Assist	18-29	3		-11			
E Pittman	Personal Foul		18-30	3		-12	D Miller	FT Made	
. ** .			18-31	3		-13	D Miller	FT Made	
A Henderson	Layup Made		20-31	3		-11	5 3 4114		m a
. ** .	DG 14 1		20-33	3		-13	D Miller	Layup Made	T Setty Assist
A Henderson	FG Made		22-33	3	3:09	-11	5.2011		

3 3 3

22-35 22-36

23-36

R Johnson

FT Made

2:55 -13

2:55 -14

1:54 -13

R Middleton

R Middleton

T Setty

Layup Made

Personal Foul

FT Made

# 2008 National City/KHSAA Boys' Sweet 16 - Play by Play Report - Scoring Only (pg 2)

Holmes Bulldogs vs. Mason County Royals

Date: 03/22/2008 Time: 8:00 pm Site: Rupp Arena-Lexington, KY Attendance: 17663

Name	Action	Action	Score	$\mathbf{C}$	lock	Diff	Name	Action	Action
R Johnson	FT Made		24-36	3	1:54	-12			
			24-38	3	1:36	-14	D Miller	FG Made	
E Pittman	Personal Foul		24-39	3	1:36	-15	D Miller	FT Made	
R Johnson	3Pt Made		27-39	3	1:19	-12			
			27-41	3	0:33	-14	K Downing	Layup Made	

			iod Summa	ry l	Bulldogs 27	Royals 41					
	st Lead: Bulldogs 24 n Period: Bulldogs 24 1 for 2 oppo 2 for 0 pt	Royals 39 (15 pts) pts	2:	nd C	novers Chances	L	Lead Changes: 3 Ties: 0 Lead Changes: 0 Ties: 0 (this period) 3 for 2 oppo pts 1 for 2 pts 7/10 for 70.0 % 6/7 for 85.7 %				
	4/12 for 33.3 2/4 for 50.0				Goals Throws						
R Johnson	3Pt Made		30-41	4	7:08 -11						
A Henderson	Putback Made		32-41	4	6:21 -9						
A Henderson	FT Made		33-41	4	6:21 -8						
A Henderson	FG Made		35-41	4	5:46 -6						
			35-43	4	5:29 -8	D Miller	Layup Made				
B Avery	FT Made		36-43	4	5:20 -7	E King	Personal Foul				
B Avery	FT Made		37-43	4	5:20 -6						
-			37-45	4	5:10 -8	T Setty	FG Made				
R Johnson	Dunk Made	A Henderson Assist	39-45	4	4:42 -6	-					
			39-46	4	4:11 -7	D Miller	FT Made				
			39-47	4	4:11 -8	D Miller	FT Made				
			39-48	4	3:21 -9	D Miller	FT Made				
			39-49	4	3:21 -10	D Miller	FT Made				
E Pittman	FG Made	B Avery Assist	41-49	4	2:49 -8						
E Pittman	FT Made	•	42-49	4	2:48 -7						
			42-51	4	2:40 -9	T Setty	Layup Made	R Middleton Assist			
E Pittman	3Pt Made	A Henderson Assist	45-51	4	2:12 -6	-	• •				
			45-52	4	1:11 -7	R Middleto	on FT Made				
R Johnson	FT Made		46-52	4	0:55 -6						
			46-53	4	0:51 -7	K Downing	g FT Made				
			46-54	4	0:39 -8	R Hamm	FT Made				
			46-55	4	0:39 -9	R Hamm	FT Made				
			46-56	4	0:26 -10	T Setty	FT Made				
			46-57	4	0:26 -11	T Setty	FT Made				
						2					

#### End of Period Summary Bulldogs 48 Royals 57

4

48-57

Largest Lead: Bulldogs 24 Royals 39 (15 pts) Lead in Period: Bulldogs 27 Royals 41 (14 pts)

Putback Made

R Johnson

3 for 4 oppo pts 2 for 5 pts 7/13 for 53.8 % 5/6 for 83.3 %

**Turnovers** 2nd Chances Field Goals Free Throws

0:16 -9

Lead Changes: 3 Ties: 0 **Lead Changes: 0 Ties: 0 (this period)** 4 for 8 oppo pts 3 for 2 pts 3/7 for 42.9 % 10/15 for 66.7 %

03/22/2008 8:00 pm Final Box Score Rupp Arena Lexington KY

<b>A</b> ason	County Royals vs Holr	nes Bu	ılldogs				Final I	3ox Sc	ore				Le	xingto	n, KY		
No.	Mason County Royals		l FG	3-р	oint	Free	throw	R	eboun	ds	F	TP	A	то	BLK	STL	MIN
NO.	Wason County Royals	FG	FGA	FG	FGA	FT	FTA	Off	Def	Tot	r	11	A	10	DLK	SIL	IVIIIN
5	Mandela Rice	0	0	0	0	0	0	0	0	0	0	0	0	0	0	0	DNP
11	Westin Stahl	0	0	0	0	0	0	0	0	0	0	0	0	0	0	0	DNP
15	Ryan Hamm	0	0	0	0	2	4	0	1	1	1	2	0	0	0	0	17:03
20	Jordan Gilbert	0	0	0	0	0	0	0	0	0	0	0	0	0	0	0	DNP
21	Darius Miller	7	11	0	1	10	13	3	5	8	3	24	0	6	1	0	30:33
33	Russ Middleton	5	12	1	2	2	5	2	3	5	2	13	1	1	0	0	31:36
24	Trevor Setty	2	6	0	3	2	2	1	7	8	2	6	1	2	2	2	30:48
43	Keith Downing	4	5	0	0	2	4	2	3	5	2	10	3	2	0	1	23:09
22	Ethan King	1	5	0	0	0	0	1	3	4	5	2	2	2	2	0	15:07
42	Jackson Tolle	0	0	0	0	0	0	1	0	1	0	0	0	0	0	0	10:17
23	Neal Pawsat	0	0	0	0	0	0	0	0	0	0	0	0	0	0	0	1:27
35	Tregg Setty	0	0	0	0	0	0	0	0	0	0	0	0	0	0	0	DNP
52	Phil Barner	0	0	0	0	0	0	0	0	0	0	0	0	0	0	0	DNP
32	Justin Lang	0	0	0	0	0	0	0	0	0	0	0	0	0	0	0	DNP
3	Ryan King	0	0	0	0	0	0	0	0	0	0	0	0	0	0	0	DNP
	Team (Included in Totals)								3	5				0			
	Totals	19	39	1	6	18	28	12	25	37	15	57	7	13	5	3	160
	Total F				•	,	half 1			,		- 39 (4		dball		•	

No.	o Holmos Bulldoss		al FG	3-р	oint	Free	throw	R	eboun	ds	F	TP		то	BLK	STL	MIN
NO.	Holmes Bulldogs	FG	FGA	FG	FGA	FT	FTA	Off	Def	Tot	r	IP	A	10	BLK	SIL	IVIIIN
10	Todd Humphrey	0	0	0	0	0	0	0	0	0	2	0	1	0	0	0	3:39
11	Braeon Avery	0	3	0	0	3	4	0	0	0	2	3	1	1	0	1	21:09
20	Tony Hall	0	0	0	0	0	0	0	0	0	0	0	0	0	0	0	0:26
21	Jamel Riley	0	1	0	1	0	0	0	2	2	1	0	1	0	1	1	15:02
22	Willie Slusher	0	0	0	0	0	0	0	0	0	0	0	0	0	0	0	DNP
25	Arrez Henderson	8	19	1	6	1	4	2	7	9	1	18	2	0	0	1	30:48
33	Ricardo Johnson	5	10	2	5	3	6	1	2	3	3	15	3	0	2	2	29:24
24	Elijah Pittman	5	14	1	4	1	1	2	2	4	5	12	0	1	0	2	28:17
23	Jeremiah Johnson	0	2	0	0	0	0	1	2	3	4	0	1	1	0	0	17:13
32	Josh Nelson	0	0	0	0	0	0	0	1	1	1	0	0	1	0	0	8:50
41	Terrence Clark	0	0	0	0	0	0	0	0	0	0	0	0	1	0	0	4:22
31	Dominique Johnson	0	0	0	0	0	0	0	0	0	0	0	0	1	0	0	0:50
42	Tracy Pope	0	0	0	0	0	0	0	0	0	0	0	0	0	0	0	DNP
44	James Rice	0	0	0	0	0	0	0	0	0	0	0	0	0	0	0	DNP
34	Kevon Arnold	0	0	0	0	0	0	0	0	0	0	0	0	0	0	0	DNP
	Team (Included in Totals)								0	1				0			
	Totals	18	49	4	16	8	15	7	16	23	19	48	9	6	3	7	160

Total FG%: Ist half 7 - 24 (29.2%) 2nd half 11 - 25 (44.0%) Game 18 - 49 (36.7%) Deadball 3Pt FG%: Ist half 1 - 7 (14.3%) 2nd half 3 - 9 (33.3%) Game 4 - 16 (25.0%) rebounds FT%: Ist half 1 - 5 (20.0%) 2nd half 7 - 10 (70.0%) Game 8 - 15 (53.3%) 4

Attendance: 17663 Officials: Glen Napier, Tony Gray, Craig Henson

Technical Fouls: None

	Score by Period	1st	2nd	3rd	4th	Final	Record	Overall	Conf
]	Mason County Royals	13	8	20	16	57	Royals		
]	Holmes Bulldogs	9	7	11	21	48	Bulldogs		

В	ulldogs	Royals	F	Bulldogs Royals					
Points off Turnovers	18	6	Second Effort Points	5	6 Bench Points	0	2		
Points in the Paint	22	32	3 Point Points	12	3 Free Throw Po	ints 8	18		
3pt Efficiency	-3.3	-19.7	Points/Shot	0.86	1.08 Defensive Stop	s 29	31		
Largest Lead	24	39 (15 pts	Lead Changes	2	Number of Tie	, 0			